Australian Sentinel Practices Research Network

Introduction

The Australian Sentinel Practices Research Network (ASPREN) is a national surveillance system that is funded by the Australian Government Department of Health and Ageing, owned and operated by the Royal Australian College of General Practitioners and directed through the Discipline of General Practice at the University of Adelaide.

The network consists of general practitioners who report presentations on a number of defined medical conditions each week. ASPREN was established in 1991 to provide a rapid monitoring scheme for infectious diseases that can alert public health officials of epidemics in their early stages as well as play a role in the evaluation of public health campaigns and research of conditions commonly seen in general practice. Electronic, web-based data collection was established in 2006.

Since 2010, ASPREN GPs have been collecting nasal swab samples for laboratory testing, allowing for viral testing of 25% of influenza-like illness (ILI) patients for a range of respiratory viruses including influenza A, influenza B and influenza pandemic A(H1N1) 2009.

The list of conditions reported is reviewed annually by the ASPREN management committee. In 2012, 4 conditions were being monitored. These were ILI, gastroenteritis and varicella infections (chickenpox and shingles). Definitions for these conditions are described in Surveillance systems reported in CDI, published in *Commun Dis Intell* 2013;37(1):60.

Reporting period 1 July to 30 September 2012

Sentinel practices contributing to ASPREN were located in all 8 jurisdictions in Australia. A total of 236 general practitioners contributed data to ASPREN

Figure 1: Consultation rates for influenza-like illness, ASPREN, 2011 to 2012, by week of report

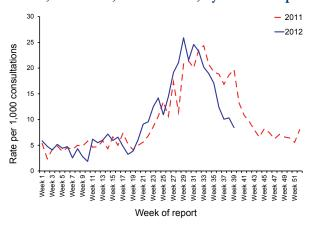
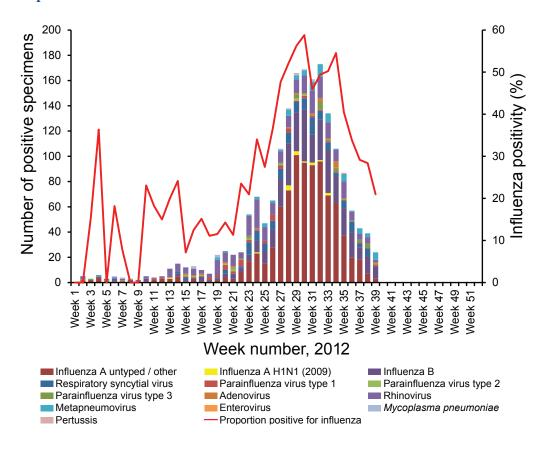


Figure 2: Influenza-like illness swab testing results, ASPREN, 1 January to 30 September 2012, by week of report



in the third quarter of 2012. Each week an average of 194 general practitioners provided information to ASPREN at an average of 20,235 (range 15,070–23,235) consultations per week and an average of 429 (range 241–571) notifications per week.

ILI rates reported from 1 July to 30 September 2012 averaged 17 cases per 1,000 consultations (range 7–26 cases per 1,000 consultations). This was lower than the same reporting period in 2011, which averaged 19 cases per 1,000 consultations (range 11–24 cases per 1,000 consultations) (Figure 1).

ILI swab testing continued during 2012. From the beginning of 2012 to the end of week 39, 1,251 cases of influenza had been detected, the majority of these being influenza A (untyped) (28% of all swabs performed), influenza B (12% of all swabs performed) and the remainder H1N1(2009) (0.5% of all swabs performed) (Figure 2).

During this reporting period, consultation rates for gastroenteritis averaged 4 cases per 1,000 consultations (range 3–5 cases per 1,000 consultations, Figure 3). This was lower than the

Figure 3: Consultation rates for gastroenteritis, ASPREN, 2011 to 2012, by week of report

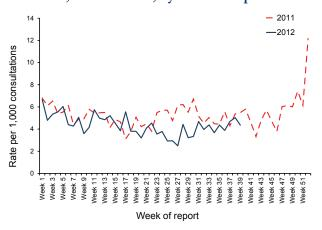
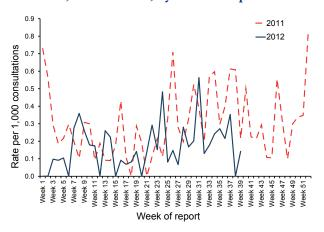


Figure 4: Consultation rates for chickenpox, ASPREN, 2011 to 2012, by week of report



same reporting period in 2011 where the average was 5 cases per 1,000 consultations (range 4–7 cases per 1,000 consultations).

Varicella infections were reported at a lower rate for the third quarter of 2012 compared with the same period in 2011. From 1 July to 30 September 2012, recorded rates for chickenpox averaged 0.2 cases per 1,000 consultations (range 0–0.6 cases per 1,000 consultations, Figure 4).

In the third quarter of 2012, reported rates for shingles averaged 0.6 cases per 1,000 consultations (range 0.3–0.9 cases per 1,000 consultations, Figure 5), slightly lower than the same reporting period in 2011 where the average shingles rate was 0.8 case per 1,000 consultations (range 0.5–1.3 cases per 1,000 consultations).

Figure 5: Consultation rates for shingles, ASPREN, 2011 to 2012, by week of report

